
KODA Light Float

The KODA Light Float opens up the opportunity of using urban or countryside waterfront space. The architecture, design and engineering skills combined enable living near a favourite yacht harbour, on a private lake or on an urban canal.

The versatility of modular housing concept makes the KODA Light Float either a harbour café, artist's studio, not to mention a summer retreat or a fisherman's dream.

With its spacious comfort and high ceilings, the fully equipped tiny house has a facade-sized illuminating window. The floating KODA house gives an atmosphere of a mediterranean villa.

Sustainably finished with plywood inside, **the KODA Light is as minimalist as it is cosy.** The floating terrace creates even more luxury space to be blend into the favourite surroundings.



Solution by

Pontoons and other marina equipment produced by TopMarine OÜ

> Contact us: Tule 33, 76505, Saue, Harjumaa, Estonia +372 5304 4000 <u>info@topmarine.eu</u> <u>www.topmarine.eu</u>

KODA movable houses by Kodasema

Contact us: Järvekalda tee 33 Harkujärve, Tallinn Estonia <u>sales@kodasema.com</u> <u>www.kodasema.com</u> #kodabykodasema





KODA Light Float

KODA Light Float integrates the house in floating pontoons enabling extended waterfront properties #kodabykodasema



KODA is a factory-built house and delivered as turnkey.

A standard equipped KODA Light includes an openspace living room, a full-size sleeping area, a shower room with toilet, a kitchen and a wooden terrace - all that on spacious, yet compact 25.8 m2.

The KODA Light has maintained its insulation and strength for year around living in heat and frost, while enabling stacking two units of its own kind on the roof.

The KODA Light Float offers the opportunity of choosing the most suitable exterior finish as well as the terrace and border materials to your environment . The first being either plywood or timber, the latter offering options between spruce terrace and pine border, or larch terrace with glass border.

Technical details

Dimension of platform Floats 2pc Freeboard with decking Tanks 2pc Weight of platform Load capacity Allowed max wave height Allowed current speed Allowed ice condition

 $6.0 \times 12.0 \text{ m}$ HD Pontoon 1.07x 2.4x 12m. 0.7m 3.3 m3 31 tons 4.1 kN/m² (30 tons) 0.3m 1 m/sec Allowed static ice load, ice moving is not allowed

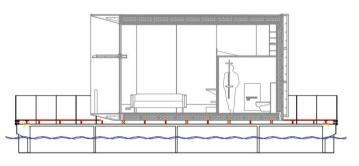
KODA Light in numbers

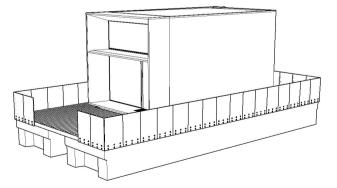
Mass Net area Area of building perimetre ca. 10 tons 25.8 sqm / 277.7 sqft 28.8 sqm / 310.0 sqft

External dimensions

Internal dimensions

L 7226 mm / 23.7ft W 3930 mm / 12.9ft H 3990 mm / 13.1 ft L 5858 mm / 19.2ft W 3416 mm / 11.2ft H 3323 mm / 10.9ft







Structural

Timber frame structure Mineral wool layer of insulation 200mm/0.66 ft in walls; 250mm/0.82 ft in ceiling and floor Three-ply tempered glass Snow load 400 kg / sqm

Interior finish plywood 12mm / 0.039 ft Exterior finish timber cladding or plywood

Engineering

Electric floor heating 80 l electric boiler VENTS ventilation system Water connection DN15 Sewage connection 110mm / 0.36 ft Electrical connection 20A 3F

Zynner,